# French Review Committee 2015

# Results of Online Parent Survey

October 2, 2015 – October 31, 2015

#### Response Summary

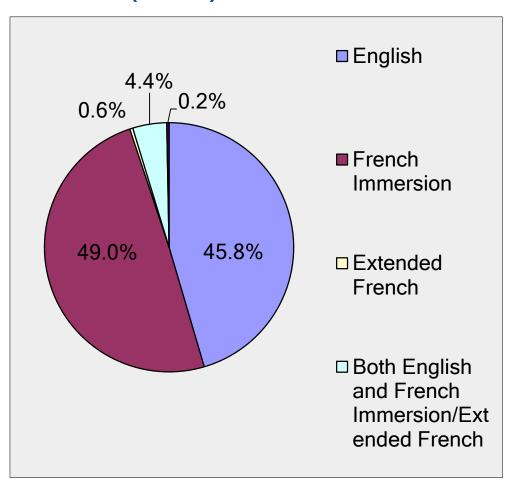
- 1,623 individual responses received
- Geographic distribution generally in line with enrolment distribution:

City of Guelph	40.3%
Township of Puslinch	1.2%
Town of Erin	7.0%
Township of Guelph/Eramosa	4.6%
Township of Centre Wellington	11.6%
Town of Orangeville	19.2%
Dufferin County (East Garafraxa, Mono, Amaranth, Town of Grand Valley, Mulmur, Melancthon, Town of Shelburne)	9.4%
North Wellington (Mapleton Township, Town of Minto, Township of Wellington North)	6.2%
Other (please specify)	0.6%

### What grade(s) is/are your school aged child(ren) in?

What grade(s) is/are your school aged child(ren) in?							
Answer Options	JK/SK	Grade 1-3	Grade 4-6	Grades 7-8	Grade 9	Grades 10- 12	Response Count
Child #1	344	427	330	186	103	228	1618
Child #2	146	286	245	132	60	81	950
Child #3	32	50	66	32	11	34	225
Child #4	8	8	8	6	3	14	47
	530	771	649	356	177	357	2840
					answe	ered question	1623
					skip	ped question	0

#### Which track is/are your school aged child(ren) enrolled in?



Which track is/are your school aged child(ren) enrolled in?				
Answer Options	Response Percent	Response Count		
French Immersion	49.0%	794		
English	45.8%	743		
Extended French	0.6%	9		
Both English and French Immersion/ Extended French	4.4%	72		
Both French Immersion and Extended French	0.2%	4		
answered question 1622				
skipp	ed question	1		

## If your child(ren) is/are attending the English Track, why did you select that option over French Immersion? (Check all that apply)

Answer Options	Response Percent	Response Count
To ensure a solid foundation in English literacy and numeracy.	42.3%	300
To keep my child with their peers in their neighbourhood school.	33.5%	238
I want to be able to support my child with his/her homework	31.8%	226
I don't speak French	27.3%	194
I did not want my child to be bussed to another school location.	27.0%	192
I believed that Core French instruction was sufficient French instruction for my child.	21.8%	155
My child's language skills are delayed / I think my child will struggle in school in his/her first language	9.3%	66
I was not aware of the French Immersion program at the time of registering my child.	8.0%	57
My other children are in English Track	7.5%	53
Other (please specify)	22.1%	157
ansı	wered question	710
sk	ipped question	913

#### 'Other 'response summary

Main Themes	Response Percent	Response Count
Not necessary	10.2%	16
Not available	8.3%	13
Quality of program/teachers	7.6%	12
Too late to enter	7.6%	12
Gifted/IB	5.7%	9
Child's choice	4.5%	7
Learning disability	3.8%	6
Not at home school	3.8%	6
Another language	3.6%	4
Child struggled	3.2%	5
Focus on English	3.2%	5
Local school	3.2%	5
Transportation	2.6%	4
Secondary program	1.9%	3

If your child(ren) was/were previously enrolled in French Immersion and are now attending in the English Track, why did you decide not to continue with French Immersion?

**Response summary** 

Main Themes	Response Percent	Response Count
Child Struggled	12.2%	11
Left for Gifted/IB	8.9%	8
Learning disability	8.9%	8
Location	8.9%	8
Quality of program/teachers	6.7%	6
Lack of resources/support	5.6%	5
Secondary location/course		
selection	5.6%	5
Focus on English	3.3%	3

#### Overall, how satisfied are you with Core French instruction?

Answer Options	Response Percent	Response Count
Moderately satisfied	27.7%	180
Very satisfied	14.6%	95
Slightly satisfied	14.6%	95
Not at all satisfied	13.9%	90
Extremely satisfied	4.8%	31
Other (please specify)	24.3%	158
	answered question skipped question	

"Other" response summary				
Major Themes	Response Percent	Response Count		
N/A - too young	66.5%	105		
Earlier Core French	12.7%	20		
Quality of program/teachers	4.4%	7		

### Are you planning to have your child(ren) continue Core French beyond Grade 9?

Answer Options	Response Percent	Response Count		
Yes	46.1%	319		
No	21.5%	149		
Undecided	32.4%	224		
answered question 692				
skipped question 93				

"Undecided" response summary

Main Themes	Response Percent	Response Count
Child's choice	32.0%	102
Wait and see	16.0%	51
Does not enjoy	11.9%	38
Not necessary	7.8%	25
Focus on English courses	4.4%	14
Prefer another language	3.8%	12
Learning disability	1.6%	5

### If you child(ren) is/are now attending French Immersion/Extended French, why did you select that option? (check all that apply)

Answer Options	Response Percent	Response Count
To open doors for future opportunities	90.3%	762
To enhance my child's future career potential	80.0%	675
To increase my child's appreciation of other languages and cultures	68.8%	581
To become fluent in Canada's other official language	65.5%	553
To increase my child's opportunities for success in a rapidly changing global economy	63.6%	537
My child excels at school and needs to be challenged	28.1%	237
I think that students who learn French do better in school	25.2%	213
Positive reputation of the school	21.8%	184
I was an FI student	19.0%	160
To help my child get into a post-secondary institution	15.4%	130
My other children are in French immersion	10.7%	90
To help my child learn French—the language we speak at home	3.2%	27
The French immersion school is closer to us than our home school	2.6%	22
My child is eligible for busing to the French immersion program, but not to our home school	2.5%	21
My child's teacher(s) recommended it to us	1.5%	13
Other (please specify)	12.4%	105
answered question	7	844

skipped auestion

### If you child(ren) is/are now attending French Immersion/Extended French, why did you select that option? (check all that apply) cont.

"Other" response summary

Main Themes	Response Percent	Response Count
For child's development	25.7%	27
French speaking family	24.8%	26
Don't like RT option	20.0%	21
Like-minded families	6.7%	7
Local school	2.9%	3

# Would you still have considered French Immersion if it meant sending your child(ren) to another school outside of your neighbourhood?

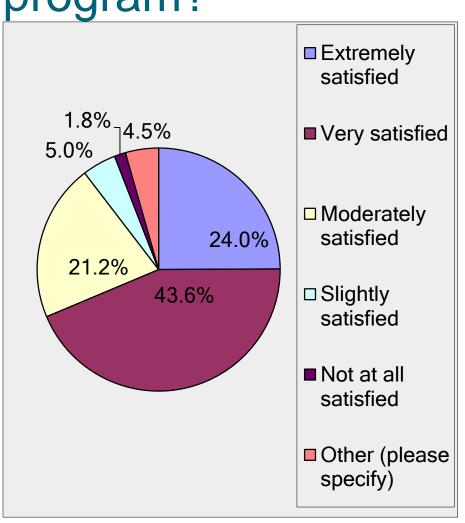
Answer Options	Response Percent	Response Count
Yes	78.6%	665
No	16.7%	141
Not Applicable	4.7%	40
answ	ered question	846
	oped question	

#### Would you have registered your child(ren) for the French Immersion/Extended French program if bussing was not provided?

Answer Options	Response Percent	Response Count
Yes	42.2%	356
No	37.4%	316
Not Applicable	10.8%	91
Other (please specify)	9.6%	81
ans	swered question	844
S	kipped question	779

### Overall, how satisfied are you with the French Immersion/Extended French

program?



Answer Options	Response Percent	Response Count
Very satisfied	43.6%	368
Extremely satisfied	24.0%	203
Moderately satisfied	21.2%	179
Slightly satisfied	5.0%	42
Not at all satisfied	1.8%	15
Other (please specify)	4.5%	38
answered question		845
skipped question		778

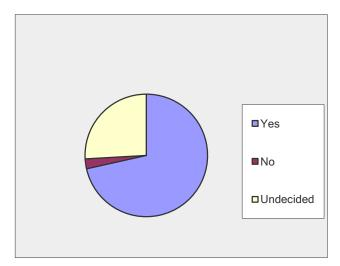
#### "Other" response summary

Main Themes	Response Percent	Response Count
Quality of program/teachers	34.21%	13
Too soon to tell	21.05%	8
Depends on school	5.26%	2

13

# Are you planning to have your child(ren) continue French Immersion/Extended French beyond Grade 9?

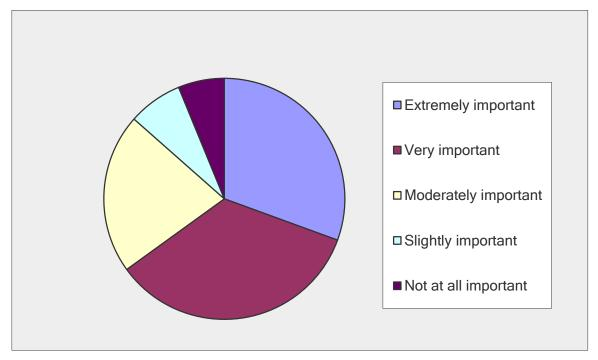
Answer Options	Response Percent	Response Count
Yes	71.5%	605
No	2.6%	22
Undecided	25.9%	219
an	swered question	846
skipped question		777



"Other" response summary			
Main Themes	Response Percent	Response Count	
Child's choice	32.0%	102	
Orangeville/Dufferin program	20.6%	46	
Wait and see	18.8%	42	
Gifted/IB	7.6%	17	
Depends on courses	7.2%	16	
Focus on English	6.7%	15	
Quality of program/teachers	4.5%	10	
Depends on marks	4.0%	9 14	

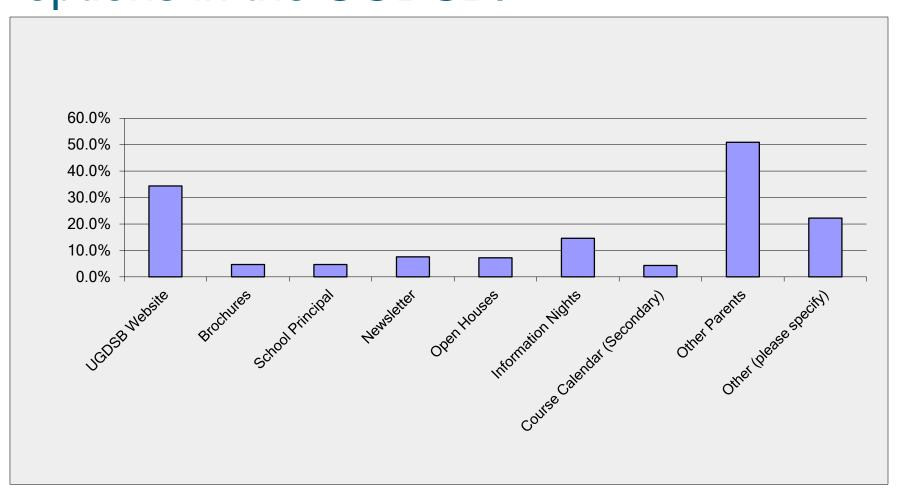
#### How important is bilingual education to

you?



Answer Options	Response Percent	Response Count
Extremely important	30.6%	447
Very important	34.5%	504
Moderately important	21.5%	315
Slightly important	7.3%	106
Not at all important	6.2%	90
ans	wered question	1462
Si	kipped question	161

# Please identify how you became aware of French as a Second Language options in the UGDSB.



# Please identify how you became aware of French as a Second Language options in the UGDSB. Cont.

	Response	Response
Answer Options	Percent	Count
Other Parents	50.9%	744
UGDSB Website	34.4%	503
Information Nights	14.6%	213
Newsletter	7.6%	111
Open Houses	7.2%	105
Brochures	4.7%	68
School Principal	4.7%	68
Course Calendar (Secondary)	4.3%	63
Other (please specify)	22.2%	324
answered quest	ion	1462
skinned auestion		161

"Other"	response	summary
---------	----------	---------

Main Themes	Response Percent	Response Count
Own		
research/knowledge	33.3%	108
Own FI experience	17.3%	56
Teach/work in a		
school	13.6%	44
Not aware	8.3%	27
Family/friends	7.4%	24
Local school	3.4%	11
Newspaper	2.8%	9
Child	2.5%	8
School	2.2%	7
OEYC	0.9%	3

### Do you have any other comments, questions, or concerns?

	Response Count
	584
answered	
question	584
skipped	
question	1039

Response summary

Main Themes	Response	Response
waiii illeilles	Percent	Count
Quality of program/teachers	27.05%	158
Secondary program	11.99%	70
Accommodation	11.47%	67
Earlier Core French	10.96%	64
Orangeville comments	10.10%	59
Centre Wellington comments	5.82%	34
Erin comments	4.97%	29
French resources/support	4.79%	28
Later FI entry point	3.25%	19
Local school	3.25%	19
Math instruction in English	2.91%	17
More English instruction	2.57%	15
Transportation	2.40%	14
Language other than French	2.23%	13
Palmerston comments	2.23%	13
Gifted/IB	2.05%	12
Shelburne FI program	0.68%	4 1